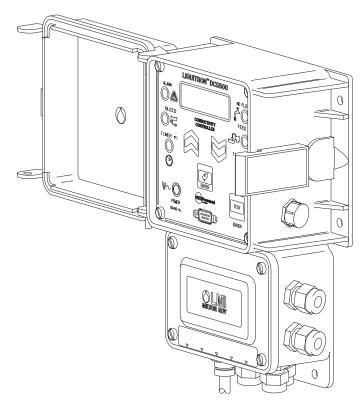


Cooling Tower Controller Bleed & Feed with Dual Biocide Additions

The Liquitron DC5500 Series Conductivity Controller is a microprocessor based control system that will operate in a variety of water treatment applications. The DC5500 provides a set point and relay for conductivity control, and a variety of timer functions to control chemical addition, including dual biocides.

Store up to 31 days of data and download via RS-232 or via modem connection with optional LMI LiquiCommTM Communications Package. This data can be viewed in a graph or report format.

Programming this controller is simple and is accomplished using only three keys. The backlit LCD display and LEDs provide a visual indication of operating conditions and equipment status.



Features

- 0-20,000 µS Control Range
- Display units in µS or in PPM/TDS
- Temperature Display in °C or °F
- High and Low Alarm with Output Relay
- Four Inhibitor Feed Modes (on/off or pulse)
- Dual Biocide Pump Output (on/off or pulse)
- · Time or Conductivity Based Prebleed
- Data Logging/Remote Communications (optional)

- Two Water Meter Inputs
- Flow Switch Compatible (N.O. or N.C.)
- 4-20 mA Non-Isolated Output Signal
- Three Tank Level Inputs with Alarms
- RS-232 Connection Port
- Programmable RS485 Address
- 32 Character 2-Line Backlit LCD
- · UL, CUL, CE Certified



201 Ivyland Rod Ivyland, PA 18974 USA TEL: (215) 293-0401 FAX: (215) 293-0445 http://www.lmipumps.com



Liquitron DC5500 Series Specifications

Enclosure

NEMA 12X Type (prewired version)

Hardwiring makes the unit suitable for NEMA 4X applications

Material

Housing - Flame retardant, molded TPE Cover - Clear molded polycarbonate, lockable

Environment

32° F to 122° F (0° C to 50° C) 0% to 95% (non-condensing) relative humidity

Hardware

115 VAC ON/OFF units provided with a 6 ft (2 m) power cord and plug, plus three 1 ft (30 cm) output power cords for pumps

230 VAC ON/OFF units provided with a 6 ft (2 m) power cord and plug and throughput connectors for hardwire connections of controlled devices

115 and 230 VAC Proportional units provided with three 10 ft (3m) output cables for direct connection to LMI Type "7" or "9" pumps

Electrical

Input

115 VAC 50/60 Hz or 230 VAC 50/60 Hz

Signal Output

4 - 20 mA spannable non-isolated output for conductivity

0 - 180 SPM pulse outputs for Feed, Bio. 1 & Bio. 2

Signal Input

Four (4) PG-9 throughput connectors are provided for connection of flow meter, flow switch, communications and other instrumentation

A four (4)-pin microphone jack is provided for the conductivity probe connection

Three (3) tank level inputs are provided (select 4-20 mA, 0-5V, or switch closure)

Two (2) water meter inputs are provided for make-up water and blowdown water

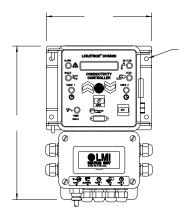
Bleed/Control Output

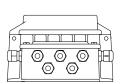
Four (4) relays,15amps@115VAC, 10A @ 230 VAC Unit fused for 10 amp total load

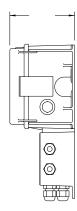
Communications

RS485 I/O RS232 I/O

Dimensions







Operational

Display

32 Character 2-Line Backlit LCD

LED Indicators

Power, Bleed, Alarm, Flow, Feed, Timer 1, Timer 2

Biocide Timers (Timers 1 & 2)

1-28 Day Cycle Timers

Bleed Set Point:

Rising or Falling (Selectable)

Feed Timer (Selectable)

Pulse (External Trigger): 1 - 999 second run time

1 - 100 count

% of Time (Reset): 1 - 100 minute cycle

1% - 100% run

Limit (Feed and Bleed): 1 - 999 minute limit

% of Bleed (Feed after Bleed): 1% - 100% of bleed time

1-999 minute limit